


Tsuen Wan Park
Tsuen Wan Riviera Park



Existing

location









Wk&partners | WATERFRONTDESIGN | WEST RAIL TSUEN WAN WEST STATION – TW5 BAYSIDE

Surrounding Environment



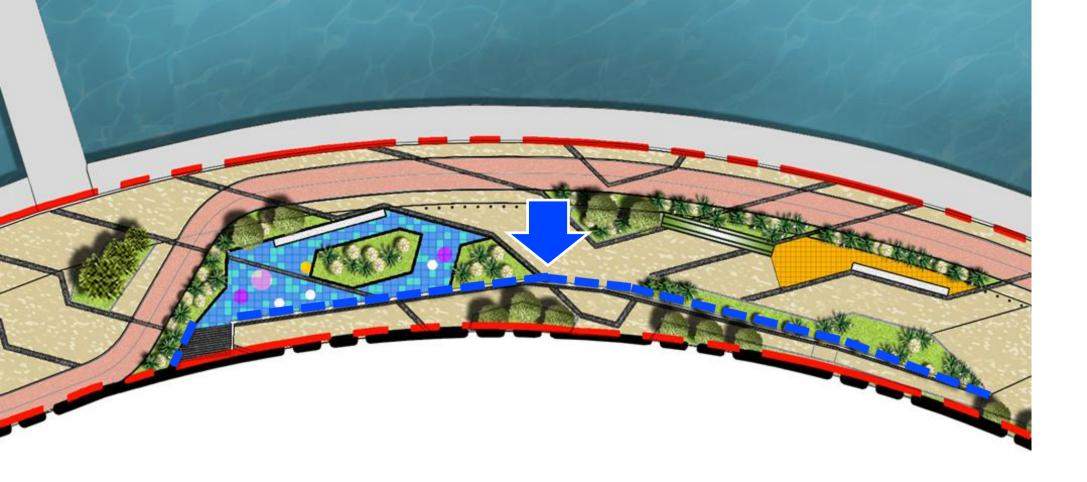


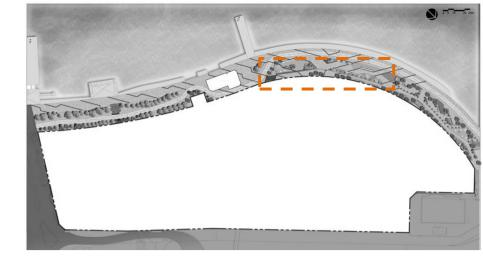
Site Location










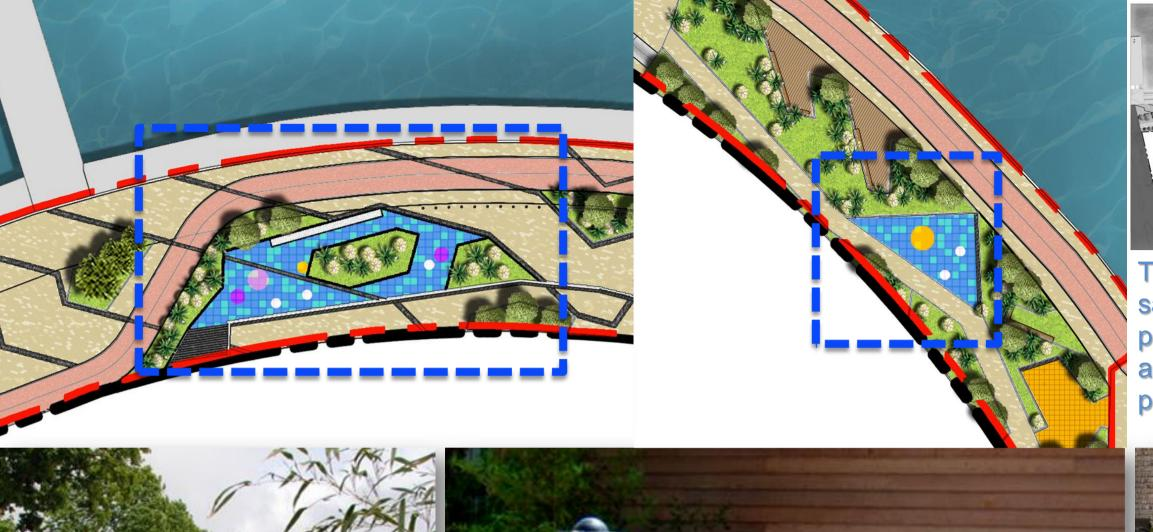


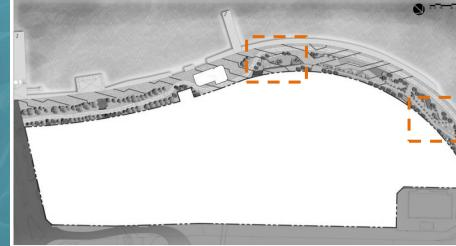
Consider using gabion or granite to form the retaining structure, creating three dimensional finish.









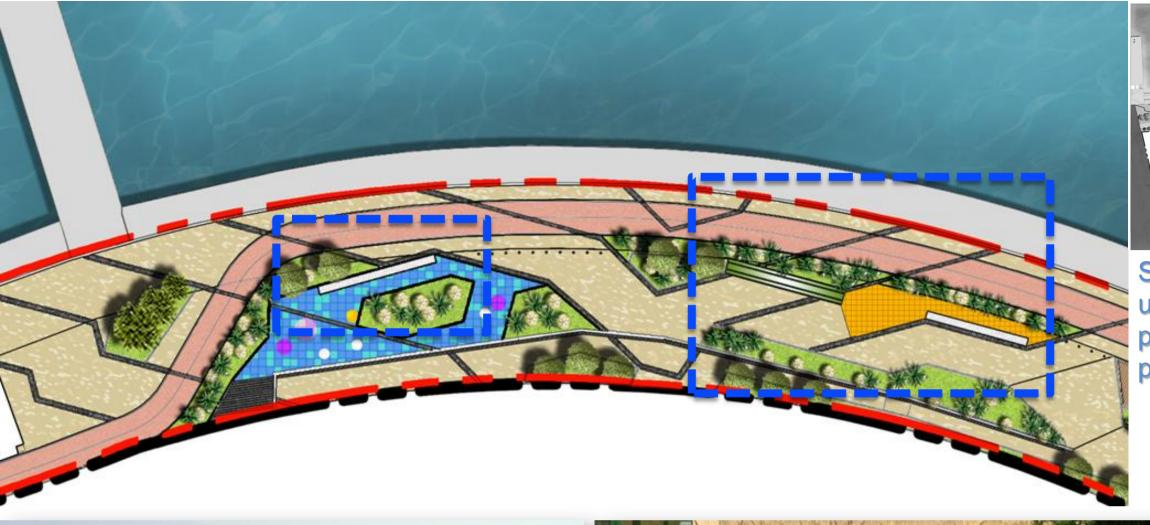


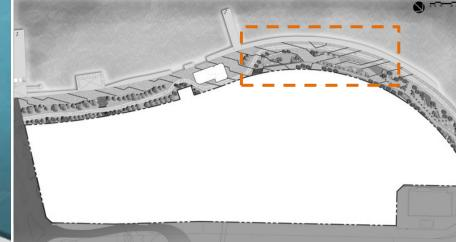
The rubber play mound (EPDM safety mat) provides innovative play equipment, offering children an opportunity for spontaneous play.











Similar to rubber play mound, the undulating lawn and seatwall also provides a sense of design and play.













Outdoor fitness equipments for all ages, with simple design and easy to use in mind which is also suitable for the elderly.

- Avoid over complicated components
- Less moving parts to reduce breakage and maintenance
- Simple design means easier to use and versatile
- Equipment chosen to target critical fitness areas
- Material shall be treated to suit coastal condition










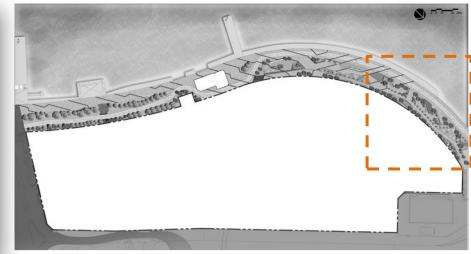
WK&partners | WATERFRONTDESIGN

Outdoor Fitness Station









Outdoor garden benches shall be robust with sculptural form, using materials such as fiberglass proprietary product, recycled timber or polished granite. The purpose is to provide furniture that is suitable for outdoor condition with lower maintenance frequency in mind, and pleasing to the eye.









紅十層 Callistemon rigidus




水石榕 Elaeocarpus hainanensis



化集垂榕 Ficus benjamina L. cv. Variegata



非局福木 Garcinia subelliptica



樂樹 Koelreuteria paniculata



人化系微 Lagerstroemia speciosa



蒲桃 Syzgium jambos



墨西哥落羽杉
Taxodium mucronatum

Coastal Tree Species



